Fact Sheet - Marketing Material **NN Hellas Equity Fund (for Institutional clients)**

(Authorization: Decision 268/21-06-2017 of HCMC)

Investment Policy

The investment objective of the fund is to achieve capital appreciation by investing primarily in equities of companies listed on the Athens Stock Exchange (ASE).

To achieve its objectives, the Mutual Fund invests at least 65% of its assets in equities on the Athens Stock Exchange. Secondarily it may also invest part of its assets in equities of foreign companies seeking to maximize its yield. It may also invest much smaller percentages in other transferable securities, money market instruments, fixed income instruments, bank deposits and units or shares in Undertakings for Collective Investments in Transferable Securities (UCITS) or other equivalent Undertakings.

The acquisition or redemption of units is possible every (working) day following the shareholder's request, on the corresponding subscription or redemption price, as calculated in accordance with the fund's Regulation and published on the website of 3K Investment Partners (www.3kip.gr).

The mutual fund's Benchmark is the Total Return Index/Athens Stock Exchange General Index. The fund implements active management over the benchmark, given that the selection of the fund's holdings in relation to the composition of the benchmark is at the discretion of 3K Investment Partners, in the sense that for the portfolio management, 3K Investment Partners does not follow the composition of the benchmark. The fund's benchmark is used for comparison purposes only.

Any profits occurred may be reinvested or distributed to unit holders by issuing new shares or by paying cash dividends at the discretion of 3K Investment Partners MFMC.

*The investment policy was taken from the Key Investor Information Document (KIID). The capital and/or return are not guaranteed, are they protected .



31/03/2025

Rey information	
Fund Type	EQUITY
Currency	EUR
ISIN Code	GRF000163003
Bloomberg Code	NNHELEQ GA

Benchmark	10	0% ASE (TR)
Managing Company	3K Investment Partners Μονοπρόσ	ωπη Α.Ε.Δ.Α.Κ.
Unit Class	I (Institut	ional Clients)
Launch	13/07/2017	10,00 €
Net Asset Value	31/03/2025	25,17 €
Total Net Assets (mln)	31/03/2025	238,49€
Previous month's end NAV	28/02/2025	24,12€

Fees

Koy Information

Annual Management Fee	0,20%
Annual Custodian Fee	0,09%
Subscription Fee (max)	0,00%
Redemption Fee	0,00%

_	91,06%
	2,72%
	6,48%
1	-0,26%

Top 10 Equity Holdings

NATIONAL BANK OF GREECE	8,25%
PIRAEUS FINANCIAL HOLDINGS	8,01%
JUMBO SA	7,75%
EUROBANK HOLDINGS	7,07%
PUBLIC POWER CORP	4,70%
TITAN CEMENT INTERNATIONAL T	4,63%
KRI-KRI MILK INDUSTRY SA	4,46%
BOC HOLDINGS PLC	3,94%
METLEN ENERGY	3,81%
OPAP SA	3,62%

Sector Allocation

Financials		34,21%
Consumer Discretionary	_	15,91%
Industrials	_	15,56%
Materials	-	6,86%
Cash	-	6,48%
Consumer Staples	-	5,55%
Utilities	-	5,38%
Energy	•	4,31%
Mutual Funds		2,72%
Information Technology		2,55%
Communication Services	I	0,38%
Real Estate	1	0,36%
Receivables -Liabilities		-0,26%

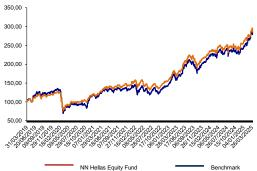
This is marketing material. Please refer to the fund's prospectus and its key information document before making any final investment decision.

Legal Disclaimer

Please refer to the legal disclaimer at the end of the document.

UCITS DO NOT HAVE GUARANTEED PERFORMANCE AND PAST RETURNS DO NOT ENSURE FUTURE ONES

Evolution of fund's NAV versus Benchmark

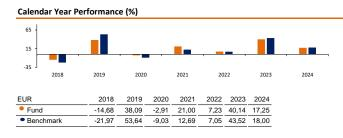


Portfolio Breakdown

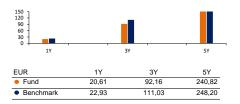
NN Hellas Equity Fund (for Institutional clients)



Past returns do not ensure future ones



Cumulative Performance (%)

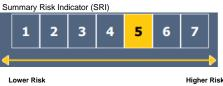


Cumulative returns have as reference point the end of the most recent calendar month

Statistics

EUR	1Y	3Y	
Standard Deviation (%)	11,48	16,64	
Alpha (%)	1,18	-0,15	
Beta	0,85	0,87	
Information Ratio	-0,57	-0,93	
Tracking Error (%)	4,08	4,24	

Risk and Return Profile



The Summary Risk Index (SRI) is based on the assumption that you will keep the product for 5 years. The real risk may be significantly different if you liquidate early and you may receive less.

The Summary Risk Index is a guide to the level of risk compared to other products. It shows how likely you are to lose money because of market volatility or because we are not in able to pay you.

We have classified this product as 5 out of 7, which is the medium-high risk category because it invests primarily in stocks, which can fluctuate significantly.

The classification may change in the future. The lowest category (1) does not mean zero risk. This product does not include protection against future market performance, so you could lose some or all of your investment.

For more information about the risks, you can refer to the Prospectus, which is available at www.3kip.gr.

UCITS DO NOT HAVE GUARANTEED PERFORMANCE AND PAST RETURNS DO NOT ENSURE FUTURE ONES

NN Hellas Equity Fund (for Institutional clients)



Disclaimer

This document is marketing material with informational content, which is prepared by "3K INVESTMENT PARTNERS MFMC". ("Company") solely for informational purposes and the provision of general information about the company itself, the products and services it provides. The information or opinions contained therein are addressed to existing or potential customers in general, without taking into consideration the individual circumstances, investment objectives, financial viability, level of risk tolerance, experience and knowledge of potential recipients hereof and, therefore, do not constitute and should not be construed, directly or indirectly, as a proposal or offer to trade in financial instruments or currencies or as a recommendation or advice for making investment decisions thereon. This document does not constitute a contract or commitment of any kind, nor does it constitute a prospectus. This does not constitute investment research.

Subject to the contrary statement, all views, statements and information set forth herein belong to the Company, which has received an operating license and is supervised by the Hellenic Capital Market Commission, and may be amended at any time in the event of changes in market conditions. The information provided may not be copied, reproduced, modified or distributed without the prior written approval of the Company.

Following this, the recipient of this information must proceed with his own research, analysis and confirmation of the information and data contained in this form and seek independent legal, tax and investment advice from professionals, before proceeding to make his investment decision.

Investments involve risks. The initial value of the investment and its return may increase or decrease, with a possible loss of invested capital.

Especially with regard to UCITS, interested investors are invited, before making any investment decision, to read carefully the Key Investor Information Document and the Prospectus of the UCITS and to assess, with the help and advice of specialized professional consultants, the suitability of any investment and the tax consequences it may have. The Key Investor Information Document, the prospectus and the latest reports of the UCITS, managed by the Company, are available in Greek, free of charge, at the Company's headquarters and on its website www.3kip.gr.

For information in the Greek language regarding the process of submitting a complaint or complaint by investors or prospective investors, as well as the possibility of appealing to the "Hellenic Financial Mediator-Civil Non-Profit Alternative Dispute Resolution Company", you can refer to the link https://www.3kip.gr/el/static/complaintpolicy_el.aspx

The information provided in this document is not accompanied by any guaranteed, either expressed or implied. UCITS do not have a guaranteed return and past returns do not guarantee any future returns. Given the financial and market risks, there can be no assurance that the UCITS will achieve their investment objectives.

Management Company: 3K Investment Partners M.F.M.C. Single Member SA – Address: 25-29 Panepistimiou Str, 10564 Athens - General Commercial Registry Number: 1003501000 - Ministry of National Economy decision: 38476/B 1288/13-09-1990 Custodian: Piraeus Bank - Supervising Authority: Hellenic Capital Market Commission

UCITS DO NOT HAVE GUARANTEED PERFORMANCE AND PAST RETURNS DO NOT ENSURE FUTURE ONES

NN Hellas Equity Fund (for Institutional clients)



Lexicon

Alpha: Alpha is an extra rate of return - through means of active management - of a fund, over and above the return of the benchmark. In case of a positive alpha, the fund has performed better than the benchmark.

Annual management fee: The management fee is an annual cost expressed as a percentage. This fee will not be charged when you buy a fund. It will be withheld annually from the fund's return. It is payment for the fund's management. Average Credit Rating: The average credit rating of the fund is based on the average credit rating of the fund constituents. In order to calculate the composite/average rating at the instrument level, Moody, Fitch and S&P ratings are used. The composite is calculated as an average based

from high callability of the credit ratings. This composite rating is calculated for Fixed Income Instruments. The credit rating is calculated for Fixed Income Instruments. The credit rating is calculated for CC: (C to C). Beta: The beta shows how the volatility of a fund is, compared to the wide market. Benchmark: Predetermined, objective measure against which the returns of an investment fund are compared.

Duration: Measure for the interest rate sensitivity of bond prices. The longer the remaining average term of the bonds in the fund (higher duration), the more the bond prices will respond to an interest rate change. When interest rates go up, bond prices will go down and vice versa. Fund: 'Fund' is a commonly used term for a collective investment undertaking.

Fund's Total Net Assets (Min): The assets under the management of all share-classes of a fund. Information Ratio: Benchmark for the risk of return when assessing the performance of a fund. The higher the information ratio, the higher the achieved rate of return per unit of risk orningstar rating 3-years: A (quantitative) rating calculated over a three-year period, taking into account past returns and any price

fluctuations. star rating 5-years: A (quantitative) rating calculated over a five-year period, taking into account past returns and any price

fluctuations.

Morningstar rating overall: The Overall Morningstar Rating is a weighted average of the independent ratings

Morningstar Ratings: Morningstar is an independent provider of investment research. The Morningstar rating is a quantitative evaluation of the past performance of a fund. It takes into account the risks associated with a fund and the fees that a fund charges. The rating does not take into account any qualitative elements and is calculated using a (mathematical) formula. Funds are categorised and are compared with similar funds based on their score. They are then awarded between 1 and 5 stars. In each category, the first 10% receive 5 stars, the following 22.5% receive 4 stars, the following 35% receive 3 stars, the following 22.5% receive as the stars and the last 10% receive 1 star. The rating is calculated on a monthly basis, taking into account past performance across periods of 3, 5 and 10 years, and without taking into account future markets or performance.

Net Asset Value (NAV): The net asset value (NAV) is the price of a sub-fund. The NAV is calculated by adding up the values of all products the full data invested in and dividing this by the number of outstanding shares. Ongoing Charges: The total annual recurring costs for an investment fund expressed as a percentage. They usually include the management

fee, administrative fees, publication costs, etc. nce: Shows how the value of an investment fund has increased (or decreased) over the specified period. The return takes into account

Performance: snows now me value of an investment fund has increased (or decreased) over the specified period. The return takes into account origoing costs, but no entry fees, exit fees or taxes Rating allocation: An individual bond's credit quality is determined by private independent rating agencies such as Standard & Poor's, Moody's and BarCap & Fitch. Their credit quality designations range from high ('AAA' to 'AA') to medium ('A' to 'BBB') to low ('BB', 'B', 'CCC', 'CC', to 'C'). Investment grade bonds (ratings 'AAA' to 'BBB') usually have a lower level of risk than bonds with ratings 'BB' to 'C' that are considered as low credit movies bonds.

Investment grade bonds (ratings 'AAA' to 'BBB') usually have a lower level of risk than bonds with ratings 'BB' to 'C' that are considered as low credit-quality bonds. Redemption fee: This is a one-off fee that may be charged when you want to leave the investment fund. Risk and return indicator: This is the Synthetic Risk Return Indicator (SRRI). It shows a sub-fund's statutory risk score.on a scale of 1 (lower risk, typically lower return) to 7 (higher risk, typically ligher return). The calculation is based on the sub-fund's statutory of 1 (higher risk, typically lower return) to 7 (higher risk, typically higher return). The calculation is based on the sub-fund's statutory on a scale of 1 (lower risk and return indicator (SRRI). It shows a sub-fund's statutory risk score.on a scale of 1 (lower risk, typically lower return) to 7 (higher risk, typically calculations usually cover five years. Standard Deviation: The standard deviation tells something about the chance for a rate to fluctuate within a given range in the coming period. In case of a significant standard deviation (- high volatility), we speak about a large range of possible outcomes. Subscription fee (max.): This is a one-off fee for buyers of an investment fund. It is usually expressed as a percentage of the capital you are investing. The provided percentage must not be exceeded in case of a maximum entry cost. Tracking Error: The standard deviation of the difference between the monthy treturns of a fund and its benchmark.

Tracking Error: The standard deviation of the difference between the monthly returns of a fund and its benchmark. Yield to Maturity: Yield to Maturity is the return on a bond investment if it is held until the end of the term. Yield to Worst: Yield to Worst is the measure of the lowest possible yield that can be received on a (callable) bond that fully operates within the terms of its contract without defaulting.

UCITS DO NOT HAVE GUARANTEED PERFORMANCE AND PAST RETURNS DO NOT ENSURE FUTURE ONES